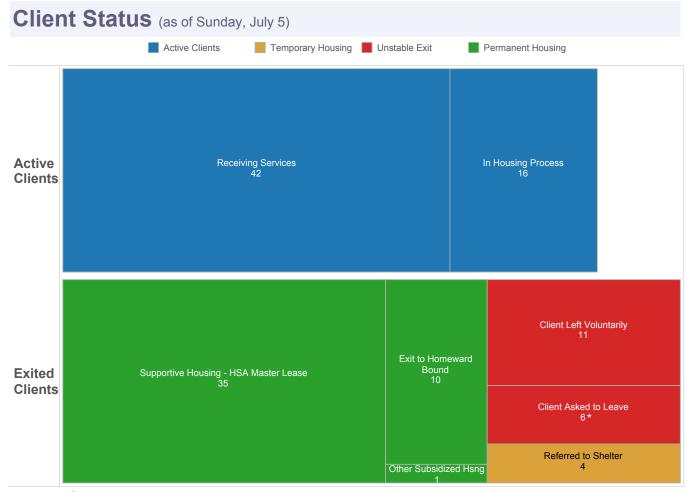
# **Navigation Center Dashboard**

Week of June 29 - July 5

123 clients have been served by the Navigation Center to date.



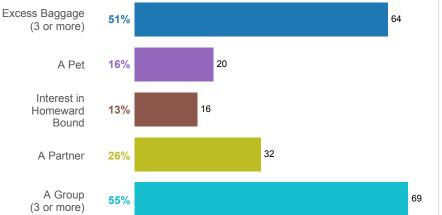
<sup>\* 2</sup> clients were asked to leave because of threats to community safety, but are still receiving Navigation Center case management.

### **Benefits Utilization**

Benefits data will be included in the dashboard once the new files from the database have been processed.

### **All Referrals To Date**

Clients who came to the Navigation Center with...



#### Referrals by Source



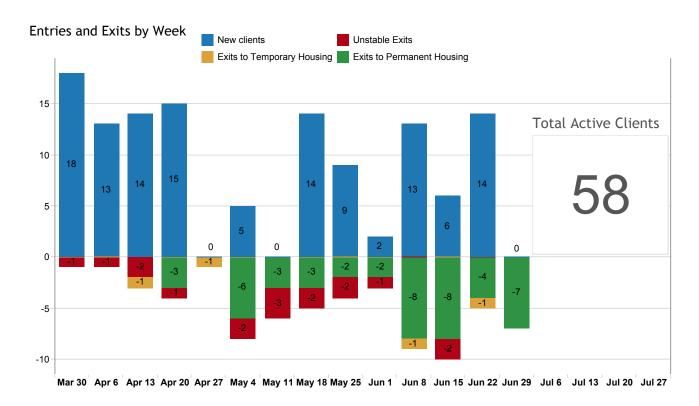
(tracked reasons: pet, excess baggage, Home-

ward Bound interest, a partner, part of a group)

## **Referral Locations**

We will include a GIS map of client referral locations here.

## Client Activity (as of Sunday, July 5)



### **Client Length of Stay**

